

District Health Assessment for Multiple District 1 through July 2022

CHITERNAT	IONAL		Clubs									Mem	bership)			Member	Strength	Cance	ellation		Reports	5	Finance	Le	adersh	ip
Name	Status/ Number of Months in Status *	Active Clubs	Clubs in Status Quo	Clubs		Clubs		I YTD Net Club Gain/ Loss	Current Members In Active Clubs	Members	Current Total Members Count		YTD (i Drop A	includes ctive and	YTD NetGrowth% (includes Active and Status Quo)	Months Ago	Average Member Count Per Club	% of Clubs with less than 20 members	Average Cancelled Club Age	Members Lost Due to Cancelled Clubs	% of Clubs Reporting Service	% No MMR in 3 Months	% No Officer Report in 12 months	% of Clubs with balance 90+ days	Number of Zone Chairs Recorded	of	
1 A		72	0	72	0%	0	0	0	1743	0	1743	26	15	11	0.64%	1,667	24	50%	0	0	22%	26%	13%	1%	12	6	
1 BK		60	0	60	0%	0	0	0	1697	0	1697	17	13	4	0.24%	1,755	28	38%	0	0	38%	17%	3%	0%	9	1 2	nd VDG
1 CN	T(24)	32	0	32	0%	0	0	0	980	0	980	21	17	4	0.41%	970	31	28%	0	0	13%	13%	0%	3%	4		st VDG,2nd DG,GST
1 CS	T(24)	24	0	24	0%	0	0	0	541	0	541	7	12	-5	-0.92%	571	23	46%	0	0	8%	42%	21%	4%	0	0 G	LT,GMT,GS
1 D		48	0	48	0%	0	1	-1	1498	0	1498	9	8	1	0.07%	1,522	31	27%	66	0	15%	21%	2%	0%	5	0 2	nd VDG
1 F	T(24)	31	0	31	0%	0	0	0	834	0	834	9	1	8	0.97%	849	27	52%	0	0	10%	23%	26%	0%	10	2 2	nd VDG
1 G	T(24)	35	0	35	0%	0	0	0	742	0	742	5	3	2	0.27%	769	21	51%	0	0	14%	14%	0%	0%	0	0	
1 H	T(24)	35	0	35	0%	0	0	0	884	0	884	2	9	-7	-0.79%	904	25	43%	0	0	9%	20%	14%	0%	5	1	
1 J		56	0	56	0%	0	0	0	2015	0	2015	14	11	3	0.15%	2,056	36	30%	0	0	34%	9%	0%	4%	10	0	
1 M		53	0	53	0%	0	0	0	1301	0	1301	6	10	-4	-0.31%	1,329	25	42%	0	0	26%	0%	0%	2%	9	0	
		446	0	446	0%	0	1	-1	12235	. 0	12235	116	99	17	0.14%	12,392	27	40%	66	0	22%	17%	7%	1%	64	10	

District Health Assessment for Multiple District 2 through July 2022

OVIERNATION OF THE PROPERTY OF	MA				Clubs							Mem	bership				Member	Strength	Canc	ellation		Reports	S	Finance	Le	eadership
District Name o	Status/ Number of Months n Status *	Active Clubs	Clubs in Status Quo	Clubs		Clubs	Cancelled Clubs	Net	Current Members In Active Clubs	Members	Current Total Members Count		NetG YTD (incl Drop Activ	ludes re and	YTD letGrowth% (includes Active and Status Quo)	Member Count 12 Months Ago		% of Clubs with less than 20 members	Average Cancelled Club Age	Members Lost Due to Cancelled Clubs	% of Clubs Reporting Service	% No MMR in 3 Months	% No Officer Report in 12 months	% of Clubs with balance 90+ days	Number of Zone Chairs Recorded	Number Distric of Officer Region Vacanci Chairs ** Recorded
2 T1		39	0	39	0%	0	0	0	1303	0	1303	13	13	0	0.00%	1,068	33	46%	0	0	8%	38%	18%	3%	4	0 GMT,GST
2 T2	T(24)	35	0	35	0%	0	0	0	1043	0	1043	9	7	2	0.19%	1,057	30	54%	0	0	11%	34%	26%	6%	8	2
2 T3	T(24)	33	0	33	0%	0	0	0	708	0	708	14	5	9	1.29%	695	21	58%	0	0	12%	21%	15%	6%	6	2
2 E1	T(24)	40	0	40	0%	0	0	0	943	0	943	9	1	8	0.86%	944	24	53%	0	0	18%	30%	10%	0%	11	0
2 E2		56	0	56	0%	0	1	-1	1684	0	1684	18	17	1	0.06%	1,608	30	45%	10	0	45%	16%	5%	0%	6	0
2 X1		60	0	60	0%	0	0	0	1833	0	1833	54	40	14	0.77%	1,732	31	38%	0	0	50%	3%	5%	3%	12	2
2 X2	T(24)	37	0	37	0%	0	0	0	999	0	999	9	20	-11	-1.09%	950	27	51%	0	0	27%	24%	5%	5%	8	0
2 X3		49	0	49	0%	0	0	0	1351	0	1351	15	15	0	0.00%	1,343	28	49%	0	0	18%	16%	20%	4%	4	0
2 A1	T(24)	40	0	40	0%	0	0	0	1033	0	1033	22	11	11	1.08%	1,059	26	48%	0	0	13%	20%	20%	0%	6	0
2 A2		61	0	61	0%	0	0	0	1462	0	1462	17	23	-6	-0.41%	1,470	24	54%	0	0	11%	31%	13%	0%	9	3
2 A3	T(24)	53	0	53	0%	0	0	0	1117	0	1117	23	20	3	0.27%	1,118	21	57%	0	0	25%	0%	17%	2%	10	3
2 S1		45	0	45	0%	0	0	0	1468	0	1468	11	18	-7	-0.47%	1,487	33	44%	0	0	29%	11%	0%	7%	6	2
2 S2		54	0	54	0%	0	0	0	1504	0	1504	15	14	1	0.07%	1,402	28	52%	0	0	43%	17%	2%	0%	6	3
2 S3		49	0	49	0%	0	0	0	1681	0	1681	16	13	3	0.18%	1,756	34	37%	0	0	35%	12%	8%	2%	7	0
2 S4		67	0	67	0%	0	0	0	1926	0	1926	21	34	-13	-0.67%	1,831	29	40%	0	0	42%	13%	4%	1%	11	3
2 S5		56	0	56	0%	0	0	0	2283	0	2283	26	30	-4	-0.17%	2,249	41	30%	0	0	32%	13%	5%	5%	8	0 2nd VDG
		774	0	774	0%	0	1	-1	22338	0	22338	292	281	11	0.05%	21,769	29	47%	10	0	28%	18%	10%	3%	122	20 9/2022 7:51:43PM

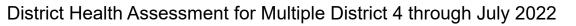
Copyright 2022 LCI, Inc.

Printed On 8/9/2022 7:51:43PM MBR0085_DistrictHealthAssessment.rpt



District Health Assessment for Multiple District 2 through July 2022

WIERNI	TIONAL				Clubs							Memb	pership				Member	Strength	Cance	ellation	_	Reports	5	Finance	Le	eaders	hip
	Status/ Number of Months in Status *	Active Clubs	Clubs in Status Quo		% Status Quo Clubs n Financia Suspension	Clubs	Cancelle Clubs	Net	Members In Active Clubs		Current Total Members Count	YTD Add	YTD (inclued Drop Active	owth Ne des (i and A	YTD etGrowth% includes active and tatus Quo)	Months Ago	Member	% of Clubs with less than 20 members	Average Cancelled Club Age	Members Lost Due to Cancelled Clubs	% of Clubs Reporting Service	% No MMR in 3 Months	% No Officer Report in 12 months	% of Clubs with balance 90+ days	Number of Zone Chairs Recorded	Numb of Regio Chai Recore	Officers on Vacancies rs **
3 E	T(24)	41	0	41	0%	0	0	0	890	0	890	7	10	-3	-0.34%	922	22	56%	0	0	5%	37%	22%	5%	0		DG,1st VDG,2nd VDG,GLT,GMT ,GST
3 NW	T(24)	42	0	42	0%	0	0	0	1013	0	1013	4	8	-4	-0.39%	1,044	24	50%	0	0	10%	40%	12%	0%	3		2nd VDG,GLT,GST
3 SW	T(22)	54	0	54	0%	0	1	-1	1153	0	1153	2	2	0	0.00%	1,134	21	52%	67	0	4%	26%	9%	0%	1		2nd VDG,GLT,GST
		137	0	137	0%	0	1	-1	3050	6 0	3056	13	20	-7	-0.23%	3,100	22	53%	67	0	6%	34%	14%	1%	4	0	



TIME	PNATIONAL				Clubs							Mem	bership				Member	Strength	Canc	ellation		Reports	S	Finance	Le	aders	ship
	Status/ ct Number e of Months in Status *	Active Clubs	Clubs in Status Quo	Clubs	% Status Quo Clubs n Financial suspension	Clubs		Net		Members	Current Total Members Count	YTD Add	Neto YTD (inc Drop Acti	cludes ive and	YTD NetGrowth% (includes Active and Status Quo)	Member Count 12 Months Ago	Average Member Count Per Club	% of Clubs with less than 20 members	Average Cancelled Club Age		% of Clubs Reporting Service	% No MMR in 3 Months	% No Officer Report in 12 months	% of Clubs with balance 90+ days	Number of Zone Chairs Recorded	of	on Vacancies irs **
4 C1	T(24)	36	0	36	0%	0	0	0	884	0	884	10	19	-9	-1.01%	904	25	39%	0	0	28%	3%	0%	3%	7	2	2nd VDG
4 C2	T(13)	48	0	48	0%	0	0	0	1190	0	1190	25	22	3	0.25%	1,216	25	48%	0	0	8%	29%	13%	2%	7	3	2nd VDG,GLT,GMT
4 C3	T(24)	42	0	42	0%	0	0	0	1003	0	1003	15	27	-12	-1.18%	1,043	24	50%	0	0	31%	0%	2%	2%	8	0	,
4 C4		59	0	59	0%	0	0	0	1868	0	1868	17	11	6	0.32%	1,656	32	37%	0	0	41%	0%	0%	2%	12	7	
4 C5		50	0	50	0%	0	0	0	1312	0	1312	5	11	-6	-0.46%	1,254	26	42%	0	0	62%	0%	0%	2%	8	3	
4 C6	T(24)	43	1	44	100%	0	0	0	986	9	995	22	21	1	0.10%	1,012	23	48%	0	0	34%	16%	5%	5%	9	0	
4 A1		53	0	53	0%	0	0	0	1751	0	1751	13	20	-7	-0.40%	1,834	33	40%	0	0	40%	4%	0%	0%	11	3	
4 A2		60	0	60	0%	0	0	0	1679	0	1679	7	12	-5	-0.30%	1,699	28	38%	0	0	37%	17%	0%	0%	11	4	
4 A3	T(24)	29	0	29	0%	0	0	0	1005	0	1005	11	11	0	0.00%	1,003	35	31%	0	0	31%	0%	0%	3%	6	3	
4 L1	T(24)	25	0	25	0%	0	0	0	439	0	439	6	1	5	1.15%	445	18	64%	0	0	24%	16%	20%	4%	6	0	1st VDG,2nd VDG
4 L2		51	0	51	0%	0	0	0	1483	0	1483	31	17	14	0.95%	1,340	29	45%	0	0	25%	27%	2%	4%	10	4	
4 L3	T(24)	57	0	57	0%	0	0	0	1136	0	1136	15	8	7	0.62%	1,033	20	54%	0	0	23%	21%	16%	5%	9	3	
4 L4	T(24)	32	0	32	0%	0	0	0	1166	0	1166	22	8	14	1.22%	1,062	36	47%	0	0	63%	3%	0%	3%	6	0	
4 L5	T(24)	41	0	41	0%	0	0	0	869	0	869	7	5	2	0.23%	838	21	66%	0	0	49%	15%	0%	2%	5	4	
4 L6		55	0	55	0%	0	0	0	1326	0	1326	50	24	26	2.00%	1,253	24	55%	0	0	44%	16%	7%	2%	11	5	
		681	1	682	100%	0	0	0	18097	7 9	18106	256	217	39	0.22%	17,592	27	46%	0	0	36%	12%	4%	2%	126	41	



District Health Assessment for Multiple District 4 through July 2022

INTERNATION OF THE PROPERTY OF	OWAL	Clubs								Meml	bership				Member	Strength	Cance	ellation		Reports	5	Finance	Le	adership		
District Name o	Status/ Number of Months n Status *	Active Clubs	Clubs in Status Quo	Clubs		New Clubs	Cancelled Clubs	Net		Members	Current Total Members Count	YTD Add	Net(YTD (inc Drop Acti	ludes ve and	YTD NetGrowth% (includes Active and Status Quo)	Member Count 12 Months Ago	Average Member Count Per Club	% of Clubs with less than 20 members	Average Cancelled Club Age	Members Lost Due to Cancelled Clubs	% of Clubs Reporting Service	% No MMR in 3 Months	% No Officer Report in 12 months	% of Clubs with balance 90+ days	Number of Zone Chairs Recorded	Number District of Officers Region Vacancie Chairs ** Recorded
5M 1		52	0	52	0%	0	0	0	1730	0	1730	8	5	3	0.17%	1,703	33	21%	0	0	21%	25%	2%	2%	6	0
5M 2		64	0	64	0%	0	1	-1	2244	0	2244	35	22	13	0.58%	2,185	35	23%	38	0	25%	13%	0%	0%	8	0
5M 3	T(24)	35	0	35	0%	0	0	0	1036	0	1036	6	5	1	0.10%	1,011	30	20%	0	0	14%	31%	3%	0%	5	0 1st VDG,GM
5M 4		53	0	53	0%	0	0	0	1434	0	1434	11	14	-3	-0.21%	1,453	27	32%	0	0	13%	32%	25%	0%	6	0 1st VDG,2n VDG
5M 5		37	0	37	0%	0	1	-1	1272	0	1272	12	26	-14	-1.09%	1,307	34	32%	6	17	32%	19%	0%	0%	5	0 2nd VDG,G
5M 6	T(8)	34	0	34	0%	0	0	0	1261	0	1261	12	20	-8	-0.63%	1,239	37	35%	0	0	32%	6%	0%	0%	5	0 GST
5M 7		52	0	52	0%	0	0	0	1683	0	1683	22	24	-2	-0.12%	1,713	32	25%	0	0	27%	13%	0%	2%	7	0 1st VDG
5M 8		70	0	70	0%	0	0	0	2793	0	2793	12	20	-8	-0.29%	2,747	40	10%	0	0	36%	7%	3%	1%	7	1
5M 9		64	0	64	0%	0	0	0	2036	0	2036	16	35	-19	-0.92%	2,000	32	31%	0	0	23%	6%	0%	2%	7	0
5M 10	T(22)	24	0	24	0%	0	0	0	685	0	685	7	3	4	0.59%	724	29	42%	0	0	0%	29%	17%	0%	6	3 1st VDG,2n VDG
5M 11		46	0	46	0%	0	0	0	1298	0	1298	14	6	8	0.62%	1,308	28	26%	0	0	20%	17%	7%	0%	10	0 1st VDG,2n VDG
		531	0	531	0%	0	2	-2	17472	2 0	17472	155	180	-25	-0.14%	17,390	33	26%	22	17	24%	17%	5%	1%	72	4



District Health Assessment for Multiple District 5 through July 2022

INTER	VATIONAL	Clubs										Meml	bership				Member	Strength	Cance	llation		Reports	;	Finance	Le	eadership
	Status/ ct Number of Months in Status *	Active Clubs	Clubs in Status Quo	Clubs	% Status Quo Clubs n Financia uspensior	Clubs	Cancelled Clubs	Net	Members In Active		Current Total Members Count	YTD Add	YTD (inclue Drop Active	owth Ne des (i and A	YTD tGrowth% includes ctive and atus Quo)	Months Ago	Member	% of Clubs with less than 20 members	Average Cancelled Club Age	Members Lost Due to Cancelled Clubs	% of Clubs Reporting Service	% No MMR in 3 Months	% No Officer Report in 12 months	% of Clubs with balance 90+ days	Number of Zone Chairs Recorded	Number District of Officers Region Vacancies Chairs ** Recorded
5 NE	T(24)	51	0	51	0%	0	1	-1	1163	0	1163	7	3	4	0.35%	1,151	23	43%	11	0	33%	29%	0%	0%	5	1
5 NW	T(24)	42	0	42	0%	0	0	0	1115	5 0	1115	8	10	-2	-0.18%	1,104	27	36%	0	0	24%	24%	2%	0%	5	2
5 SE	T(24)	40	0	40	0%	0	0	0	1027	0	1027	4	9	-5	-0.48%	1,046	26	40%	0	0	20%	20%	5%	0%	8	0
5 SW	T(24)	31	0	31	0%	0	0	0	642	2 0	642	5	8	-3	-0.47%	672	21	65%	0	0	6%	32%	29%	0%	8	1 GLT,GMT,GST
		164	0	164	0%	0	1	-1	3947	7 0	3947	24	30	-6	-0.15%	3,973	24	45%	11	0	23%	26%	7%	0%	26	4



District Health Assessment for Multiple District 6 through July 2022

(In	PWATIONAL	Clubs										Memb	pership				Member	Strength	Cance	llation		Reports	5	Finance	Le	eaders	hip
	Status/ ct Number e of Months in Status *	Active Clubs	Clubs in Status Quo	Clubs	% Status Quo Clubs n Financia uspensior	Clubs	Cancelled Clubs	Net	Members		Current Total Members Count	YTD Add	YTD (inclu Drop Active	owth Net udes (in and Ac	YTD Growth% ncludes ctive and atus Quo)	Member Count 12 Months Ago		% of Clubs with less than 20 members	Average Cancelled Club Age	Members Lost Due to Cancelled Clubs	% of Clubs Reporting Service	% No MMR in 3 Months	% No Officer Report in 12 months	% of Clubs with balance 90+ days	Number of Zone Chairs Recorded	Numb of Regio Chair Record	's **
6 NE	T(24)	36	0	36	0%	0	0	0	841	0	841	15	8	7	0.84%	840	23	50%	0	0	28%	14%	14%	3%	4	_	2nd VDG,GLT,GMT ,GST
6 C	T(24)	26	0	26	0%	0	0	0	509	0	509	0	3	-3 -	-0.59%	517	20	77%	0	0	23%	31%	0%	4%	4	0	,001
6 SE	T(24)	21	0	21	0%	0	0	0	463	0	463	2	10	-8 -	-1.70%	514	22	52%	0	0	10%	14%	0%	0%	0	0	GLT,GMT,GST
6 W	T(24)	28	0	28	0%	0	0	0	710	0	710	6	8	-2 -	-0.28%	714	25	50%	0	0	39%	0%	4%	0%	5	1	2nd VDG
		111	0	111	0%	0	0	0	2523	3 0	2523	23	29	-6 -	-0.24%	2,585	23	57%	0	0	26%	14%	5%	2%	13	1	



District Health Assessment for Multiple District 7 through July 2022

To the second	ERNATIONAL P	Clubs										Meml	bership				Member	Strength	Cance	ellation		Reports	3	Finance	Le	eadership
	Status/ ict Number ne of Months in Status *	Active Clubs	Clubs in Status Quo		% Status Quo Clubs n Financia Suspensior	Clubs	Cancelled Clubs	Net	Current Members In Active Clubs		Current Total Members Count	YTD Add	Net(YTD (inc Drop Acti	cludes ive and	YTD letGrowth% (includes Active and Status Quo)	Months Ago		% of Clubs with less than 20 members	Average Cancelled Club Age	Members Lost Due to Cancelled Clubs	% of Clubs Reporting Service	% No MMR in 3 Months	% No Officer Report in 12 months	% of Clubs with balance 90+ days	Number of Zone Chairs Recorded	Number District of Officers Region Vacancies Chairs ** Recorded
7 L	T(24)	26	0	26	0%	0	0	0	660	0	660	9	4	5	0.76%	658	25	46%	0	0	8%	15%	0%	0%	5	0
71	T(24)	30	0	30	0%	0	0	0	583	0	583	1	1	0	0.00%	611	19	67%	0	0	7%	23%	0%	3%	8	0
70	T(24)	23	0	23	0%	0	2	-2	506	0	506	7	20	-13	-2.50%	554	22	57%	76	9	9%	30%	0%	9%	5	0 1st VDG,2nd VDG
7 N	T(24)	24	0	24	0%	0	0	0	422	0	422	4	10	-6	-1.40%	459	18	63%	0	0	0%	29%	0%	0%	5	1 2nd VDG
		103	0	103	0%	0	2	-2	2171	0	2171	21	35	-14	-0.64%	2,282	21	58%	76	9	6%	24%	0%	3%	23	1



District Health Assessment for Multiple District 8 through July 2022

To the second	WIERWATIONIA .	Clubs										Mem	pership				Member	Strength	Cance	ellation		Reports	i .	Finance	Le	adership
	Status/ trict Number me of Months in Status *	Active Clubs	Clubs in Status Quo		% Status Quo Clubs In Financia Suspensior	Clubs	Cancelled Clubs	Net	Current Members In Active Clubs		Current Total Members Count	YTD Add	NetG YTD (incl Drop Activ	ludes /e and	YTD letGrowth% (includes Active and Status Quo)	Member Count 12 Months Ago	Average Member Count Per Club	% of Clubs with less than 20 members	Average Cancelled Club Age	Members Lost Due to Cancelled Clubs	% of Clubs Reporting Service	% No MMR in 3 Months	% No Officer Report in 12 months	% of Clubs with balance 90+ days	Number of Zone Chairs Recorded	Number District of Officers Region Vacancies Chairs ** Recorded
8 L	T(24)	20	0	20	0%	0	0	0	658	0	658	4	3	1	0.15%	660	33	40%	0	0	30%	0%	0%	0%	0	2 GLT,GMT
81	T(24)	21	0	21	0%	0	0	0	459	0	459	5	6	-1	-0.22%	460	22	57%	0	0	5%	38%	38%	5%	0	0 DG,2nd VDG,GLT,GMT ,GST
8 C	T(24)	23	1	24	100%	0	0	0	576	15	591	13	7	6	1.03%	558	25	50%	0	0	13%	21%	0%	13%	4	0 1st VDG,GLT
8 N	T(24)	32	0	32	0%	0	0	0	768	0	768	12	9	3	0.39%	800	24	53%	0	0	19%	28%	22%	6%	8	2 2nd VDG
8 S	T(24)	34	0	34	0%	0	0	0	954	0	954	19	19	0	0.00%	927	28	32%	0	0	29%	35%	0%	0%	4	0 2nd VDG
		130	1	131	100%	0	0	0	3415	15	3430	53	44	9	0.26%	3,405	26	46%	0	0	20%	26%	11%	5%	16	4



District Health Assessment for Multiple District 9 through July 2022

INTER	PWATIONAL				Clubs							Mem	bership				Member	Strength	Cance	ellation		Reports	i	Finance	Le	eaders	hip
	Status/ ct Number e of Months in Status *	Active Clubs	Clubs in Status Quo		% Status Quo Clubs in Financia Suspensior	Clubs	Cancelled Clubs	Net	Members Me In Active In Clubs		Current Total Members Count	YTD Add	Net YTD (in Drop Act	cludes ive and	YTD NetGrowth% (includes Active and Status Quo)	Months Ago	Average Member Count Per Club	% of Clubs with less than 20 members	Average Cancelled Club Age	Members Lost Due to Cancelled Clubs	% of Clubs Reporting Service	% No MMR in 3 Months	% No Officer Report in 12 months	% of Clubs with balance 90+ days	Number of Zone Chairs Recorded	of	on Vacancies rs **
9 EC	T(15)	43	0	43	0%	0	0	0	1201	0	1201	8	12	-4	-0.33%	1,204	28	42%	0	0	28%	21%	0%	2%	4	1	1st VDG
9 MC	T(24)	41	0	41	0%	0	0	0	879	0	879	8	5	3	0.34%	886	21	54%	0	0	17%	20%	5%	0%	14	0	2nd VDG
9 NC	T(24)	36	0	36	0%	0	0	0	861	0	861	4	10	-6	-0.69%	829	24	53%	0	0	14%	25%	0%	0%	0	0	1st VDG,2nd VDG
9 NE	T(14)	42	0	42	0%	0	0	0	1170	0	1170	4	15	-11	-0.93%	1,228	28	45%	0	0	29%	36%	0%	0%	0	0	2nd VDG
9 NW	T(24)	30	0	30	0%	0	0	0	615	0	615	7	2	5	0.82%	629	21	47%	0	0	7%	33%	10%	0%	1	0	1st VDG,2nd VDG,GLT,GMT
9 SE	T(24)	40	0	40	0%	0	0	0	825	0	825	6	12	-6	-0.72%	840	21	55%	0	0	30%	30%	8%	0%	2	0	,GST 2nd VDG
9 SW		52	0	52	0%	0	0	0	1250	0	1250	13	16	-3	-0.24%	1,306	24	50%	0	0	35%	19%	4%	0%	0	2	1st VDG,2nd VDG
		284	0	284	0%	0	0	0	6801	0	6801	50	72	-22	-0.32%	6,922	24	49%	0	0	24%	26%	4%	0%	21	3	



District Health Assessment for Multiple District 11 through July 2022

CATERNIK	TIONAL				Clubs							Memb	bership)			Member	Strength	Cance	ellation		Reports	5	Finance	Le	adership
Name	Status/ Number of Months in Status *	Active Clubs	Clubs in Status Quo	Clubs		Clubs	Clubs	Net	In Active	Current Members In Status Quo Clubs	Current Total Members Count		YTD (Drop A	includes ctive and	YTD NetGrowth% (includes Active and Status Quo)	Member Count 12 Months Ago		% of Clubs with less than 20 members	Average Cancelled Club Age	Members Lost Due to Cancelled Clubs	% of Clubs Reporting Service	% No MMR in 3 Months	% No Officer Report in 12 months	% of Clubs with balance 90+ days	Number of Zone Chairs Recorded	Number District of Officers Region Vacancies Chairs ** Recorded
11 A1	T(24)	38	0	38	0%	0	0	0	769	0	769	3	6	-3	-0.39%	733	20	58%	0	0	5%	16%	3%	0%	8	3
11 A2		37	0	37	0%	0	0	0	1321	0	1321	5	8	-3	-0.23%	1,328	36	32%	0	0	11%	14%	14%	3%	6	3
11 B1	T(24)	43	0	43	0%	0	0	0	985	5 0	985	3	8	-5	-0.51%	957	23	53%	0	0	14%	28%	9%	2%	8	0 2nd VDG
11 B2	T(24)	34	0	34	0%	0	0	0	885	5 0	885	1	1	0	0.00%	866	26	38%	0	0	21%	32%	24%	3%	6	0 2nd VDG
11 C1	T(24)	29	0	29	0%	0	0	0	771	0	771	4	6	-2	-0.26%	722	27	62%	0	0	72%	0%	0%	0%	5	0 2nd VDG
11 C2	T(24)	35	0	35	0%	0	1	-1	761	0	761	8	5	3	0.40%	841	22	54%	103	0	26%	23%	3%	3%	7	0 2nd VDG,GMT
11 D1	T(24)	37	0	37	0%	0	0	0	1082	2 0	1082	14	4	10	0.93%	1,050	29	51%	0	0	22%	16%	0%	3%	3	3
11 D2		47	0	47	0%	0	0	0	1299	0	1299	6	15	-9	-0.69%	1,299	28	43%	0	0	19%	19%	0%	2%	4	3
11 E1	T(24)	39	0	39	0%	0	0	0	943	0	943	9	4	5	0.53%	931	24	51%	0	0	3%	15%	0%	0%	4	0 2nd VDG,GLT
11 E2	T(24)	27	0	27	0%	0	0	0	688	0	688	4	5	-1	-0.15%	696	25	52%	0	0	19%	19%	0%	0%	3	0
		366	0	366	0%	0	1	-1	9504	4 0	9504	57	62	-5	-0.05%	9,423	26	49%	103	0	20%	19%	5%	2%	54	12



District Health Assessment for Multiple District 12 through July 2022

	MERNATIONAL		Clubs					_			Memb	pership				Member	Strength	Cance	ellation		Reports	3	Finance	Le	adership	
	Statu District Numb Name of Mon in Stati	er Clubs		i	% Status Quo Clubs n Financia Suspensio	Clubs	Cancelled Clubs	Net	Members In Active Clubs		Current Total Members Count		Net(YTD (inc Drop Acti	ludes ve and	YTD NetGrowth% (includes Active and Status Quo)	Months Ago		% of Clubs with less than 20 members	Average Cancelled Club Age	_	% of Clubs Reporting Service	% No MMR in 3 Months	% No Officer Report in 12 months	% of Clubs with balance 90+ days	Number of Zone Chairs Recorded	Number District of Officers Region Vacancies Chairs ** Recorded
1	2 L T(24) 3	6 0	36	0%	0	0	0	668	0	668	3	10	-7	-1.04%	688	19	61%	0	0	8%	33%	0%	0%	0	0 GST
1	2 I T(:	3	5 0	35	0%	0	0	0	875	0	875	3	2	1	0.11%	854	25	43%	0	0	51%	14%	0%	3%	8	0
1	2 O T(24) 3	5 0	35	0%	0	0	0	687	0	687	9	32	-23	-3.24%	752	20	74%	0	0	29%	26%	9%	6%	8	3
1	2 N T(24) 4	2 0	42	0%	0	0	0	858	0	858	6	6	0	0.00%	865	20	55%	0	0	26%	31%	0%	0%	4	2 2nd VDG
1	2 S T(:	24) 4	7 0	47	0%	0	0	0	1015	0	1015	0	20	-20	-1.93%	1,016	22	66%	0	0	23%	23%	0%	2%	12	6
_		199	5 0	195	0%	0	0	0	4103	3 0	4103	21	70	-49	-1.18%	4,175	21	60%	0	0	27%	26%	2%	2%	32	11



District Health Assessment for Multiple District 13 through July 2022

	MIERNATIONAL				Clubs							Mem	bership				Member	Strength	Cance	ellation		Reports	5	Finance	Le	adership
	Status/ District Number Name of Months in Status *	Active Clubs	Clubs in Status Quo		% Status Quo Clubs in Financia Suspensior	Clubs	Cancelled Clubs	Net	Members In Active Clubs		Current Total Members Count		Net YTD (in Drop Act	cludes tive and	YTD NetGrowth% (includes Active and Status Quo)	Member Count 12 Months Ago	Average Member Count Per Club	% of Clubs with less than 20 members	Average Cancelled Club Age	Members Lost Due to Cancelled Clubs	% of Clubs Reporting Service	% No MMR in 3 Months	% No Officer Report in 12 months	% of Clubs with balance 90+ days	Number of Zone Chairs Recorded	Number District of Officers Region Vacancies Chairs ** Recorded
	13 OH1	50	0	50	0%	0	1	-1	1436	0	1436	2	8	-6	-0.42%	1,459	29	38%	75	0	30%	16%	0%	0%	9	3
	13 OH2	57	0	57	0%	0	0	0	1723	0	1723	6	7	-1	-0.06%	1,722	30	33%	0	0	44%	2%	0%	4%	7	4 1st VDG
	13 OH3	52	0	52	0%	0	1	-1	1353	0	1353	3	28	-25	-1.81%	1,375	26	46%	30	0	29%	25%	0%	2%	7	2
	13 OH4	52	0	52	0%	0	0	0	1350	0	1350	8	15	-7	-0.52%	1,355	26	35%	0	0	63%	0%	0%	0%	10	2
	13 OH5	50	0	50	0%	0	0	0	1315	0	1315	8	5	3	0.23%	1,316	26	36%	0	0	20%	28%	0%	0%	6	0 2nd VDG
	13 OH6	56	0	56	0%	0	0	0	1592	0	1592	4	6	-2	-0.13%	1,621	28	36%	0	0	27%	0%	0%	0%	9	2 GLT,GMT,GST
	13 OH7 T(7)	48	0	48	0%	0	0	0	1218	0	1218	3	17	-14	-1.14%	1,219	25	48%	0	0	44%	17%	0%	0%	7	2
-		365	0	365	0%	0	2	-2	9987	0	9987	34	86	-52	-0.52%	10,067	27	39%	53	0	37%	12%	0%	1%	55	15

District Health Assessment for Multiple District 14 through July 2022

OF THE RINGS	IONAL				Clubs							Memi	bership				Member	Strength	Canc	ellation		Reports	.	Finance	Le	adership
Name	Status/ Number of Months in Status *	Active Clubs	Clubs in Status Quo	Clubs	% Status Quo Clubs n Financial uspension	Clubs	Clubs	Net	Members	Members	Current Total Members Count		YTD (inclu Drop Active	owth Neudes (e and A	YTD etGrowth% (includes Active and tatus Quo)	Member Count 12 Months Ago	Average Member Count Per Club	% of Clubs with less than 20 members	Average Cancelled Club Age	Members Lost Due to Cancelled Clubs	% of Clubs Reporting Service	% No MMR in 3 Months	% No Officer Report in 12 months	% of Clubs with balance 90+ days	Number of Zone Chairs Recorded	Number District of Officers Region Vacancies Chairs ** Recorded
14 A		59	0	59	0%	0	2	-2	1379	0	1380	12	23	-11	-0.79%	1,428	23	51%	62	5	2%	24%	24%	0%	13	0 1st VDG,GST
14 B	T(24)	31	0	31	0%	0	0	0	712	0	712	0	9	-9	-1.25%	711	23	48%	0	0	23%	13%	3%	0%	0	0 1st VDG,2nd VDG
14 C	T(24)	45	0	45	0%	0	0	0	1208	0	1208	13	12	1	0.08%	1,168	27	36%	0	0	36%	9%	2%	2%	8	0
14 D		42	0	42	0%	0	1	-1	1260	0	1260	8	7	1	0.08%	1,247	30	31%	84	0	31%	2%	2%	0%	8	0
14 E	T(24)	32	1	33	100%	0	0	0	751	0	751	1	7	-6	-0.79%	779	23	52%	0	0	24%	6%	9%	3%	4	0
14 F	T(24)	38	0	38	0%	0	0	0	1003	0	1003	2	5	-3	-0.30%	1,027	26	39%	0	0	16%	24%	8%	3%	7	0
14 G		58	1	59	100%	0	0	0	1557	0	1557	6	15	-9	-0.57%	1,626	27	42%	0	0	39%	0%	14%	2%	11	0
14 H	T(24)	27	0	27	0%	0	1	-1	713	0	713	4	13	-9	-1.25%	751	26	41%	43	9	7%	33%	0%	0%	0	0
14 J	T(24)	27	0	27	0%	0	0	0	750	0	750	0	4	-4	-0.53%	732	28	44%	0	0	7%	33%	0%	0%	5	0 1st VDG,2nd VDG
14 K	T(24)	27	0	27	0%	0	1	-1	707	0	707	2	6	-4	-0.56%	712	26	41%	61	0	48%	11%	4%	0%	6	0
14 L	T(24)	37	0	37	0%	0	0	0	861	0	861	10	22	-12	-1.37%	916	23	49%	0	0	27%	11%	5%	0%	5	0
14 M	T(24)	41	0	41	0%	0	0	0	998	0	998	3	14	-11	-1.09%	1,019	24	39%	0	0	54%	7%	0%	2%	8	4
14 N	T(24)	36	1	37	100%	0	0	0	924	28	952	12	3	9	0.95%	939	26	35%	0	0	41%	14%	5%	3%	10	0
14 P	T(24)	36	0	36	0%	0	0	0	951	0	951	9	4	5	0.53%	976	26	25%	0	0	42%	3%	0%	0%	8	0 1st VDG,2nd VDG
14 T	T(17)	38	0	38	0%	0	0	0	1186	0	1186	14	4	10	0.85%	1,179	31	11%	0	0	34%	8%	0%	0%	6	0 GLT,GMT,GST
14 U	T(24)	30	0	30	0%	0	0	0	882	0	882	3	9	-6	-0.68%	892	29	30%	0	0	40%	10%	3%	10%	6	0



District Health Assessment for Multiple District 14 through July 2022

The state of the s	PNATIONAL				Clubs							Memb	ership				Member	Strength	Cance	ellation	_	Reports	S	Finance	Le	eadership	
	Status/ ict Number ie of Months in Status *	Active Clubs	Clubs in Status Quo		% Status Quo Clubs in Financial Suspensior	Clubs	Cancelled Clubs	Net	Current Members I In Active I Clubs				YTD (inclu Drop Active	owth No udes and A	YTD etGrowth% (includes Active and tatus Quo)	Count 12 Months Ago		% of Clubs with less than 20 members	Average Cancelled Club Age	Members Lost Due to Cancelled Clubs	% of Clubs Reporting Service	% No MMR in 3 Months	% No Officer Report in 12 months	% of Clubs with balance 90+ days	Number of Zone Chairs Recorded		District Officers acancies
14 W	T(24)	27	0	27	0%	0	0	0	576	0	576	2	7	-5	-0.86%	577	21	59%	0	0	19%	44%	4%	4%	6	0	
		631	3	634	100%	0	5	-5	16418	28	16447	101	164	-63	-0.38%	16,679	26	39%	62	14	29%	14%	6%	2%	111	4	



District Health Assessment for Multiple District 16 through July 2022

MIER	ATIONAL				Clubs							Memb	ership				Member	Strength	Cance	ellation		Reports	5	Finance	Le	eadership
	Status/ et Number of Months in Status *	Active Clubs	Clubs in Status Quo		% Status Quo Clubs in Financia Suspensior	Clubs	Cancelled Clubs	Net	Members In Active Clubs	Members	Current Total Members Count		YTD NetGrov YTD (includ Drop Active a Status C	wth NetO des (in and Act	cludes tive and	Member Count 12 Months Ago	Member	% of Clubs with less than 20 members	Average Cancelled Club Age	Members Lost Due to Cancelled Clubs	Clubs Reporting	% No MMR in 3 Months	% No Officer Report in 12 months	% of Clubs with balance 90+ days	Number of Zone Chairs Recorded	Number District of Officers Region Vacancies Chairs ** Recorded
16 N	T(11)	56	0	56	0%	0	0	0	1193	0	1193	7	0	7 (0.59%	1,237	21	55%	0	0	9%	36%	27%	2%	8	0
16 J		58	0	58		0	0	0	1406	0	1406	11	19	-8 -(1,411		47%	0	0	3%	33%	12%	2%	11	3
16 L		54	1	55	100%	0	0	0	1387	0	1387	30	12	18 ′	1.31%	1,384	26	53%	0	0	15%	16%	4%	5%	7	0
		168	1	169	100%	0	0	0	3986	0	3986	48	31	17 (0.43%	4,032	24	51%	0	0	9%	28%	14%	3%	26	3



District Health Assessment for Multiple District 17 through July 2022

WIERWATION S-				Clubs							Memb	ership			_	Member	Strength	Cance	llation		Reports	5	Finance	Le	eadership
Status/ District Number Name of Months in Status *	Active Clubs	Clubs in Status Quo		% Status Quo Clubs in Financia Suspensior	Clubs	Cancelled Clubs	Net	Current Members In Active Clubs		Current Total Members Count		YTD (includ Drop Active a	wth Ne des (and A	YTD etGrowth% includes ective and eatus Quo)	Member Count 12 Months Ago	Member	% of Clubs with less than 20 members	Average Cancelled Club Age	Members Lost Due to Cancelled Clubs	% of Clubs Reporting Service	% No MMR in 3 Months	% No Officer Report in 12 months	% of Clubs with balance 90+ days	Number of Zone Chairs Recorded	Number District of Officers Region Vacancies Chairs ** Recorded
17 K	70	0	70	0%	0	2	-2	1279	0	1279	6	14	-8	-0.62%	1,306	18	57%	73	0	19%	19%	6%	3%	11	0
17 A	73	0	73	0%	0	0	0	1510	0	1510	7	13	-6	-0.40%	1,492	21	51%	0	0	29%	11%	0%	0%	10	4
17 N	69	0	69	0%	0	0	0	1402	0	1402	12	5	7	0.50%	1,414	20	57%	0	0	22%	16%	3%	0%	12	0
																								1	
	212	0	212	0%	0	2	-2	4191	0	4191	25	32	-7	-0.17%	4,212	20	55%	73	0	23%	15%	3%	1%	33	4



District Health Assessment for Multiple District 18 through July 2022

To the second	ERNATIONAL	Clubs										Meml	bership				Member	Strength	Canc	ellation		Reports	5	Finance	Le	eadership
	Status/ rict Number ne of Months in Status *	Active Clubs	Clubs in Status Quo	Clubs	% Status Quo Clubs n Financia uspensior	Clubs		Net	Current Members In Active Clubs	Members	Current Total Members Count		NetG YTD (incl Drop Activ	udes e and	YTD NetGrowth% (includes Active and Status Quo)	Months Ago		% of Clubs with less than 20 members	Average Cancelled Club Age		% of Clubs Reporting Service	% No MMR in 3 Months	% No Officer Report in 12 months	% of Clubs with balance 90+ days	Number of Zone Chairs Recorded	Number District of Officers Region Vacancies Chairs ** Recorded
18 L	T(24)	42	0	42	0%	0	0	0	1175	0	1175	3	14	-11	-0.93%	1,127	28	38%	0	0	14%	19%	14%	2%	7	1
18 I	T(24)	57	0	57	0%	0	0	0	1098	0	1098	17	13	4	0.37%	1,083	19	65%	0	0	35%	9%	11%	4%	6	0
18 O	T(24)	47	0	47	0%	0	0	0	912	0	912	11	13	-2	-0.22%	962	19	66%	0	0	17%	32%	28%	2%	3	0
18 N	T(24)	53	0	53	0%	0	0	0	1124	0	1124	5	7	-2	-0.18%	1,125	21	62%	0	0	30%	21%	0%	2%	0	0
		199	0	199	0%	0	0	0	4309	0	4309	36	47	-11	-0.25%	4,297	22	59%	0	0	25%	20%	13%	3%	16	1



District Health Assessment for Multiple District 20 through July 2022

MIERI	ATIONAL				Clubs							Memb	pership				Member	Strength	Cance	ellation		Reports	5	Finance	Le	eadership
	Status/ t Number of Months in Status *	Active Clubs	Clubs in Status Quo			Clubs	Cancelled Clubs	Net	Current Members In Active Clubs	Members	Current Total Members Count		Ne YTD (ii Drop Ac	ncludes ctive and	YTD NetGrowth% (includes Active and Status Quo)	Months Ago	Average Member Count Per Club	% of Clubs with less than 20 members	Average Cancelled Club Age		% of Clubs Reporting Service	% No MMR in 3 Months	% No Officer Report in 12 months	% of Clubs with balance 90+ days	Number of Zone Chairs Recorded	Number District of Officers Region Vacancies Chairs ** Recorded
20 N	T(4)	45	0	45	0%	0	0	0	1234	0	1234	6	12	-6	-0.48%	1,237	27	29%	0	0	22%	22%	16%	0%	8	0
20 E1	T(3)	37	0	37	0%	0	0	0	1236	0	1236	6	4	2	0.16%	1,247	33	22%	0	0	14%	11%	8%	8%	10	0 1st VDG
20 E2	T(24)	35	0	35	0%	0	0	0	829	0	829	4	3	1	0.12%	874	24	51%	0	0	31%	0%	3%	3%	1	1
20 W		50	0	50	0%	0	0	0	1302	0	1302	1	14	-13	-0.99%	1,314	26	40%	0	0	22%	12%	4%	2%	8	5 1st VDG
20 Y	T(24)	49	0	49	0%	0	1	-1	1192	0	1192	8	10	-2	-0.17%	1,169	24	37%	70	0	20%	16%	0%	0%	7	4
20 O	T(2)	48	0	48	0%	0	0	0	1202	0	1202	8	14	-6	-0.50%	1,270	25	40%	0	0	25%	4%	0%	0%	4	3
20 R1	T(24)	28	0	28	0%	0	0	0	683	0	683	2	15	-13	-1.87%	734	24	39%	0	0	18%	21%	0%	4%	2	0 1st VDG,2nd VDG
20 R2	T(24)	36	0	36	0%	0	0	0	1041	0	1041	6	5	1	0.10%	936	29	56%	0	0	25%	28%	8%	3%	7	5
20 K1		76	0	76	0%	0	1	-1	2003	0	2003	40	27	13	0.65%	1,901	26	36%	6	10	29%	18%	9%	1%	19	8
20 K2		37	1	38	100%	0	0	0	1331	1	1332	28	19	9	0.68%	1,093	36	29%	0	0	21%	13%	16%	3%	7	1
20 S		43	0	43	0%	0	0	0	1250	0	1250	5	3	2	0.16%	1,229	29	44%	0	0	19%	12%	9%	2%	6	2
		484	1	485	100%	0	2	-2	13303	1	13304	114	126	-12	-0.09%	13,004	27	38%	38	10	23%	14%	7%	2%	79	29



District Health Assessment for Multiple District 21 through July 2022

TAN .	FRIATIONAL				Clubs							Meml	bership				Member	Strength	Cance	ellation		Reports	5	Finance	Le	eadership	
	Status/ ict Number ne of Months in Status *	Active Clubs	Clubs in Status Quo		% Status Quo Clubs in Financia Suspensior	Clubs		Net	Current Members In Active Clubs	Members	Current Total Members Count	YTD Add	Neto YTD (inc Drop Acti	cludes ive and	YTD NetGrowth% (includes Active and Status Quo)	Months Ago	Member	% of Clubs with less than 20 members	Average Cancelled Club Age	Members Lost Due to Cancelled Clubs	% of Clubs Reporting Service	% No MMR in 3 Months	% No Officer Report in 12 months	% of Clubs with balance 90+ days	Number of Zone Chairs Recorded	of Offi Region Vaca	strict ficers ancies
21 N		55	0	55	0%	0	2	-2	1345	0	1345	12	14	-2	-0.15%	1,432	24	53%	5	0	24%	18%	0%	2%	10	0	
21 S	T(24)	49	0	49	0%	0	0	0	1048	0	1048	15	11	4	0.38%	1,112	21	51%	0	0	27%	8%	2%	0%	10	0	
		104	0	104	0%	0	2	-2	2393	0	2393	27	25	2	0.08%	2,544	23	52%	5	0	25%	13%	1%	1%	20	0	



District Health Assessment for Multiple District 22 through July 2022

AVTERNIA	TIONAL				Clubs							Mem	bershi	р			Member	Strength	Cance	ellation		Reports	3	Finance	Le	adership	
Name	Status/ Number of Months in Status *	Active Clubs	Clubs in Status Quo		% Status Quo Clubs n Financia uspensior	Clubs I	Cancelled Clubs	Net	Current Members In Active Clubs		Current Total Members Count	YTD Add	YTD Drop A	(includes Active and	YTD NetGrowth% (includes Active and Status Quo)	Months Ago	Average Member Count Per Club	% of Clubs with less than 20 members	Average Cancelled Club Age	Members Lost Due to Cancelled Clubs	% of Clubs Reporting Service	% No MMR in 3 Months	% No Officer Report in 12 months	% of Clubs with balance 90+ days	Number of Zone Chairs Recorded	Number Distr of Offic Region Vacan Chairs ** Recorded	ers icies
22 A	T(24)	22	0	22	0%	0	0	0	530	0	530	3	8	-5	-0.93%	558	24	50%	0	0	23%	23%	5%	0%	0	0 DG,1st VDG,2nd VDG,GLT ,GST	
22 B		47	0	47	0%	0	0	0	1289	0	1289	15	11	4	0.31%	1,300	27	45%	0	0	30%	17%	19%	4%	7	0 2nd VDG	
22 C	T(24)	43	0	43	0%	0	0	0	1104	0	1104	4	11	-7	-0.63%	1,137	26	44%	0	0	28%	12%	7%	0%	8	0	
22 D	T(24)	33	0	33	0%	0	0	0	1133	0	1133	12	6	6	0.53%	1,104	34	30%	0	0	48%	3%	6%	0%	6	0 2nd VDG	
22 W		53	0	53	0%	0	0	0	1640	0	1640	8	29	-21	-1.26%	1,645	31	30%	0	0	40%	6%	0%	0%	10	3	
		198	0	198	0%	0	0	0	5696	0	5696	42	65	-23	-0.40%	5,744	29	39%	0	0	34%	11%	8%	1%	31	3	



District Health Assessment for Multiple District 23 through July 2022

MERNATIONE				Clubs							Memb	pership				Member	r Strength	Cance	ellation		Reports	5	Finance	Le	eadership
Status/ District Number Name of Months in Status *	Active Clubs	Clubs in Status Quo		% Status Quo Clubs in Financia Suspensior	Clubs I		Net	Current Members I In Active Clubs	Members	Current Total Members Count	YTD Add	YTD (included Drop Active	wth N des and	YTD letGrowth% (includes Active and Status Quo)	Months Ago	Member	% of Clubs with less than 20 members	Average Cancelled Club Age	Members Lost Due to Cancelled Clubs	Clubs Reporting		% No Officer Report in 12 months	% of Clubs with balance 90+ days	Number of Zone Chairs Recorded	Number District of Officers Region Vacancies Chairs ** Recorded
23 A	48	0	48	0%	0	0	0	1259	0	1259	12	12	0	0.00%	1,256	26	50%	0	0	40%	0%	0%	0%	8	0
23 B	54	0	54	0%	0	0	0	1789	0	1789	10	12	-2	-0.11%	1,746	33	26%	0	0	43%	7%	9%	0%	7	0
23 C	57	0	57	0%	0	0	0	1613	0	1613	2	7	-5	-0.31%	1,579	28	39%	0	0	21%	4%	0%	0%	11	0
	159	0	159	0%	0	0	0	4661	0	4661	24	31	-7	-0.15%	4,581	29	38%	0	0	34%	4%	3%	0%	26	0



District Health Assessment for Multiple District 24 through July 2022

WERNATIONS.				Clubs							Memb	ership				Member	Strength	Cance	ellation		Reports	5	Finance	Le	eadership
Status/ District Number Name of Months in Status *	Active Clubs	Clubs in Status Quo		% Status Quo Clubs in Financia Suspensior	Clubs	Cancelled Clubs	Net	Current Members In Active Clubs		Current Total Members Count		YTD (inclu Drop Active	rowth Nudes e and	YTD letGrowth% (includes Active and Status Quo)	Months Ago	Member	% of Clubs with less than 20 members	Average Cancelled Club Age	Members Lost Due to Cancelled Clubs	% of Clubs Reporting Service	% No MMR in 3 Months	% No Officer Report in 12 months	% of Clubs with balance 90+ days	Number of Zone Chairs Recorded	Number District of Officers Region Vacancies Chairs ** Recorded
24 C	56	0	56	0%	0	0	0	1275	0	1275	10	14	-4	-0.31%	1,329	23	52%	0	0	32%	18%	13%	2%	12	4
24 I	88		88		0	0	0	1864		1864	4	19	-15	-0.80%	1,928		58%	0	0	27%	16%	6%	5%	14	5
24 L	88	0	88	0%	0	1	-1	2345	0	2345	14	35	-21	-0.89%	2,451	27	45%	16	0	30%	10%	0%	1%	14	1
	232	0	232	0%	0	1	-1	5484	1 0	5484	28	68	-40	-0.72%	5,708	24	52%	16	0	29%	14%	5%	3%	40	10



District Health Assessment for Multiple District 25 through July 2022

,	AVIERNAT!	ONE				Clubs							Mem	bership				Member	Strength	Cance	ellation		Reports	3	Finance	Le	eadership
	Name	Status/ Number of Months in Status *	Active Clubs	Clubs in Status Quo	Clubs	% Status Quo Clubs in Financia Suspensior	Clubs I		Net		Members	Current Total Members Count		Ne YTD (ii Drop Ac	ncludes tive and	YTD NetGrowth% (includes Active and Status Quo)	Member Count 12 Months Ago	Average Member Count Per Club	% of Clubs with less than 20 members	Average Cancelled Club Age	Members Lost Due to Cancelled Clubs	% of Clubs Reporting Service	% No MMR in 3 Months	% No Officer Report in 12 months	% of Clubs with balance 90+ days	Number of Zone Chairs Recorded	Number District of Officers Region Vacancies Chairs ** Recorded
2	5 A	T(24)	50	0	50	0%	0	0	0	1177	0	1177	8	16	-8	-0.68%	1,199	24	52%	0	0	24%	0%	6%	2%	7	0
2	5 B	T(24)	46	0	46	0%	0	0	0	1051	0	1051	48	2	46	4.58%	1,053	23	46%	0	0	13%	4%	0%	0%	5	0
2	5 C		53	0	53	0%	0	1	-1	1366	0	1366	11	12	-1	-0.07%	1,373	26	55%	77	0	60%	9%	8%	0%	5	0
2	5 D	T(24)	37	0	37	0%	0	0	0	1134	0	1134	6	13	-7	-0.61%	1,148	31	35%	0	0	24%	16%	3%	0%	6	0
2	5 E	T(3)	53	0	53	0%	0	0	0	1222	0	1222	7	13	-6	-0.49%	1,251	23	45%	0	0	32%	9%	0%	0%	8	0
2	5 F		57	0	57	0%	0	0	0	1318	0	1318	9	6	3	0.23%	1,381	23	39%	0	0	30%	19%	5%	4%	6	5
2	5 G	T(3)	48	0	48	0%	0	0	0	1246	0	1246	5	7	-2	-0.16%	1,251	26	40%	0	0	29%	10%	13%	0%	7	0 2nd VDG,GMT
_			344	0	344	0%	0	1	-1	8514	0	8514	94	69	25	0.29%	8,656	25	45%	77	0	31%	10%	5%	1%	44	5



District Health Assessment for Multiple District 26 through July 2022

MIERI	ATIONAL				Clubs							Mem	bership)			Member	Strength	Cance	ellation		Reports	i	Finance	Le	eadership
	Status/ t Number of Months in Status *	Active Clubs	Clubs in Status Quo		% Status Quo Clubs in Financia Suspensior	Clubs	Cancelled Clubs	Net	Current Members I In Active I Clubs		Current Total Members Count	YTD Add	YTD (i Drop A	includes ctive and	YTD NetGrowth% (includes Active and Status Quo)	Months Ago	Average Member Count Per Club	% of Clubs with less than 20 members	Average Cancelled Club Age	Members Lost Due to Cancelled Clubs	% of Clubs Reporting Service	% No MMR in 3 Months	% No Officer Report in 12 months	% of Clubs with balance 90+ days	Number of Zone Chairs Recorded	Number District of Officers Region Vacancies Chairs ** Recorded
26 M1	T(24)	36	0	36	0%	0	0	0	1011	0	1011	2	6	-4	-0.39%	1,033	28	47%	0	0	8%	50%	33%	3%	2	1
26 M2	T(24)	37	0	37	0%	0	0	0	1148	0	1148	6	6	0	0.00%	1,198	31	35%	0	0	22%	11%	5%	3%	7	0
26 M3	T(24)	52	0	52	0%	0	0	0	1102	0	1102	5	6	-1	-0.09%	1,098	21	50%	0	0	12%	29%	0%	2%	7	0
26 M4	T(24)	51	0	51	0%	0	0	0	1078	0	1078	4	8	-4	-0.37%	1,080	21	53%	0	0	10%	29%	4%	6%	3	0 1st VDG,GST
26 M5	T(24)	42	0	42	0%	0	0	0	892	0	892	4	30	-26	-2.83%	924	21	57%	0	0	5%	21%	0%	0%	0	0
26 M6	T(24)	38	0	38	0%	0	0	0	862	0	862	13	4	9	1.06%	843	23	47%	0	0	0%	21%	3%	5%	0	0 2nd VDG,GLT,GMT
26 M7	T(11)	35	0	35	0%	0	0	0	1237	0	1237	5	6	-1	-0.08%	1,243	35	43%	0	0	17%	20%	3%	3%	3	,GST 0 2nd VDG,GLT
		291	0	291	0%	0	0	0	7330	0	7330	39	66	-27	-0.37%	7,419	25	48%	0	0	10%	26%	6%	3%	22	1



District Health Assessment for Multiple District 27 through July 2022

MERNATIONAL				Clubs							Memi	bershi	р			Member	Strength	Cance	ellation		Reports	5	Finance	Le	eadership
	Active Clubs	Clubs in Status Quo	Clubs		Clubs	Cancelled Clubs	Net		Members	Current Total Members Count		YTD Drop A	(includes Active and	YTD NetGrowth% (includes Active and Status Quo)	Months Ago		% of Clubs with less than 20 members	Average Cancelled Club Age	Members Lost Due to Cancelled Clubs	% of Clubs Reporting Service	% No MMR in 3 Months	% No Officer Report in 12 months	% of Clubs with balance 90+ days	Number of Zone Chairs Recorded	Number District of Officers Region Vacancies Chairs ** Recorded
27 A1	51	0	51	0%	0	0	0	1934	0	1934	18	17	1	0.05%	1,856	38	29%	0	0	41%	10%	4%	6%	7	0
27 A2	38	0	38	0%	0	0	0	1311	0	1311	5	8	-3	-0.23%	1,311	35	29%	0	0	29%	5%	11%	3%	8	0
27 B1	63	0	63	0%	0	0	0	1831	0	1831	12	25	-13	-0.70%	1,840	29	33%	0	0	40%	8%	0%	0%	11	0
27 B2	67	0	67	0%	0	0	0	2159	0	2159	12	10	2	0.09%	2,178	32	25%	0	0	42%	6%	0%	0%	8	0 2nd VDG,GLT,GM
27 C1	51	0	51	0%	0	0	0	1399	0	1399	10	8	2	0.14%	1,363	27	27%	0	0	27%	14%	0%	6%	8	,GST 0
27 C2	40	0	40	0%	0	0	0	1409	0	1409	8	21	-13	-0.91%	1,386	35	25%	0	0	18%	10%	10%	0%	12	0
27 D1	59	0	59	0%	0	0	0	2073	0	2073	9	22	-13	-0.62%	2,104	35	27%	0	0	39%	2%	0%	3%	12	0
27 D2	46	0	46	0%	0	0	0	1568	0	1568	12	8	4	0.26%	1,496	34	24%	0	0	30%	13%	9%	4%	8	5 1st VDG,2nd VDG
27 E1	45	0	45	0%	0	0	0	1418	0	1418	13	20	-7	-0.49%	1,461	32	27%	0	0	16%	27%	13%	4%	7	0
27 E2	45	0	45	0%	0	0	0	1622	. 0	1622	7	7	0	0.00%	1,616	36	27%	0	0	22%	22%	11%	0%	8	0 1st VDG,2nd VDG
	505	0	505	0%	0	0	0	16724	4 0	16724	106	146	-40	-0.24%	16,611	33	28%	0	0	32%	11%	5%	3%	89	5



District Health Assessment for Multiple District 28 through July 2022

To the second	VERNATIONAL.				Clubs							Memb	ership				Member	Strength	Cance	ellation		Reports	5	Finance	Le	eadership	_
	Status/ rict Number me of Months in Status *	Active Clubs	Clubs in Status Quo		% Status Quo Clubs in Financial Suspensior	Clubs	Cancelled Clubs	Net	Current Members In Active Clubs	Members	Current Total Members Count		YTD (inclu Drop Active	rowth Nudes e and	YTD letGrowth% (includes Active and Status Quo)			% of Clubs with less than 20 members	Average Cancelled Club Age	Members Lost Due to Cancelled Clubs	% of Clubs Reporting Service	% No MMR in 3 Months	% No Officer Report in 12 months	% of Clubs with balance 90+ days	Number of Zone Chairs Recorded	Number Distric of Office Region Vacanc Chairs ** Recorded	ers
28 L	T(24)	27	0	27	0%	0	0	0	403	0	403	1	2	-1	-0.25%	420	15	81%	0	0	19%	22%	0%	0%	6	0	
28 T	T(24)	25	0	25	0%	0	0	0	505	0	505	4	15	-11	-2.13%	517	20	60%	0	0	8%	56%	0%	0%	6	0 GMT	
		52	0	52	0%	0	0	0	908	0	908	5	17	-12	-1.30%	937	17	71%	0	0	13%	38%	0%	0%	12	0	



District Health Assessment for Multiple District 29 through July 2022

MIERNA	IONAL				Clubs							Mem	bership				Member	Strength	Cance	llation		Reports	.	Finance	Le	eader	ship
Name	Status/ Number of Months in Status *	Active Clubs	Clubs in Status Quo		% Status Quo Clubs in Financia Suspensior	Clubs	Cancelled Clubs	Net	Members In Active		Current Total Members Count	YTD Add	YTD (included) Drop Active	owth N des and	YTD letGrowth% (includes Active and Status Quo)	Member Count 12 Months Ago	Average Member Count Per Club	% of Clubs with less than 20 members	Average Cancelled Club Age	Members Lost Due to Cancelled Clubs	% of Clubs Reporting Service	% No MMR in 3 Months	% No Officer Report in 12 months	% of Clubs with balance 90+ days	Number of Zone Chairs Recorded	Num o Reg Cha Reco	f Officers ion Vacancies iirs **
29 L	T(24)	49	0	49	0%	0	0	0	1048	0	1048	11	2	9	0.87%	1,111	21	59%	0	0	33%	4%	12%	0%	9	0	2nd VDG
29 C 29 I	T(24)	51 56	0	51 56	0% 0%	0	0	0	950 1500		950 1500	9	1	8 -9	0.85%	1,011 1,497	19 27	57% 38%	0	0	6% 38%	0% 9%	53% 5%	4% 0%	0 6	0	1st VDG,2nd VDG 2nd VDG,GLT,GMT ,GST
		156	0	156	0%	0	0	0	3498	3 0	3498	21	13	8	0.23%	3,619	22	51%	0	0	26%	4%	23%	1%	15	0	,001



District Health Assessment for Multiple District 30 through July 2022

To the second	TERNATIONAL.	Clubs										Memb	ership			Member	Strength	Cance	ellation		Reports	5	Finance	Le	eadership
	Status/ rict Number me of Months in Status *	Active Clubs	Clubs in Status Quo		% Status Quo Clubs in Financia Suspensior	Clubs		Net	Current Members In Active Clubs	Members	Current Total Members Count		YTD (include Drop Active a	YTD wth NetGrowth% es (includes nd Active and uo) Status Quo)	Months Ago	Member	with less	Average Cancelled Club Age	Members Lost Due to Cancelled Clubs	Clubs Reporting	% No MMR in 3 Months	% No Officer Report in 12 months	% of Clubs with balance 90+ days	Number of Zone Chairs Recorded	Number District of Officers Region Vacancies Chairs ** Recorded
30 N	T(24)	46	0	46	0%	0	0	0	837	0	837	6	11	-5 -0.59%	866	18	70%	0	0	13%	20%	9%	4%	11	0
30 5	T(24)	39	0	39	0%	0	0	0	784	0	784	9	12	-3 -0.38%	817	20	69%	0	0	5%	23%	3%	13%	0	0 2nd VDG
		85	0	85	0%	0	0	0	1621	0	1621	15	23	-8 -0.49%	1,683	19	69%	0	0	9%	21%	6%	8%	11	0



District Health Assessment for Multiple District 31 through July 2022

•	WIERWATIONAL				Clubs							Mem	bership				Member	Strength	Canc	ellation		Reports	S	Finance	Le	eadership
	Status/ strict Number ame of Months in Status *	Active Clubs	Clubs in Status Quo		% Status Quo Clubs n Financia Suspension	Clubs	Cancelled Clubs	Net	Members In Active Clubs		Current Total Members Count	YTD Add	YTD (inclu Drop Active	rowth I udes e and	YTD NetGrowth% (includes Active and Status Quo)	Months Ago		% of Clubs with less than 20 members	Average Cancelled Club Age	Members Lost Due to Cancelled Clubs	% of Clubs Reporting Service	% No MMR in 3 Months	% No Officer Report in 12 months	% of Clubs with balance 90+ days	Number of Zone Chairs Recorded	Number District of Officers Region Vacancies Chairs ** Recorded
31	L T(24)	49	0	49	0%	0	0	0	799	0	799	1	8	-7	-0.87%	851	16	71%	0	0	14%	31%	8%	0%	6	0
31	I T(24)	46	0	46	0%	0	2	-2	904	. 0	904	1	7	-6	-0.66%	935	20	54%	74	0	24%	13%	17%	9%	7	0 2nd VDG
31	O T(24)	52	0	52	0%	0	0	0	1067	0	1067	6	14	-8	-0.74%	1,100	21	56%	0	0	27%	8%	10%	2%	11	0
31	N T(24)	53	0	53	0%	0	0	0	973	0	973	9	13	-4	-0.41%	997	18	74%	0	0	15%	34%	23%	2%	0	0
31	s T(24)	47	0	47	0%	0	0	0	913	0	913	15	6	9	1.00%	932	19	62%	0	0	19%	17%	6%	4%	6	3 GLT
		247	0	247	0%	0	2	-2	4656	6 0	4656	32	48	-16	-0.34%	4,815	19	64%	74	0	20%	21%	13%	3%	30	3



District Health Assessment for Multiple District 32 through July 2022

CHITERNATIONAL P				Clubs							Meml	pership				Member	Strength	Cance	ellation		Reports	5	Finance	Le	eadership	
Status/ District Number Name of Months in Status *	Active Clubs	Clubs in Status Quo		% Status Quo Clubs in Financial Suspensior	Clubs		Net	Current Members In Active Clubs	Members	Current Total Members Count	YTD Add	Net G YTD (inc Drop Activ	ludes ve and	YTD NetGrowth% (includes Active and Status Quo)	Months Ago	Member Count	% of Clubs with less than 20 members	Average Cancelled Club Age	Members Lost Due to Cancelled Clubs	Clubs Reporting	% No MMR in 3 Months	% No Officer Report in 12 months	% of Clubs with balance 90+ days	Number of Zone Chairs Recorded		District Officers acancies
32 C	59	0	59	0%	0	0	0	1388	0	1388	13	12	1	0.07%	1,377	24	53%	0	0	34%	20%	14%	0%	8	0	
32 S	63	0	63	0%	0	0	0	1662	0	1662	12	40	-28	-1.66%	1,604	26	49%	0	0	33%	22%	24%	2%	9	0	
	122	0	122	0%	0	0	0	3050	0	3050	25	52	-27	-0.88%	2,981	25	51%	0	0	34%	21%	19%	1%	17	0	



District Health Assessment for Multiple District 33 through July 2022

	MTERNATIONAL	Clubs										Meml	pership				Member	Strength	Cance	ellation		Reports	3	Finance	Le	adership
	Status/ vistrict Number Name of Months in Status *	Active Clubs	Clubs in Status Quo		% Status Quo Clubs n Financia uspension	Clubs	Cancelled Clubs	Net	Members In Active Clubs		Current Total Members Count		NetG YTD (incl Drop Activ	udes e and	YTD NetGrowth% (includes Active and Status Quo)	Months Ago		% of Clubs with less than 20 members	Average Cancelled Club Age	Members Lost Due to Cancelled Clubs	% of Clubs Reporting Service	% No MMR in 3 Months	% No Officer Report in 12 months	% of Clubs with balance 90+ days	Number of Zone Chairs Recorded	Number District of Officers Region Vacancies Chairs ** Recorded
3	3 Y T(24)	34	0	34	0%	0	0	0	856	0	856	5	5	0	0.00%	845	25	50%	0	0	15%	26%	18%	3%	8	0 2nd VDG
3	3 A T(2)	45	0	45	0%	0	0	0	1242	0	1242	5	12	-7	-0.56%	1,260	28	38%	0	0	18%	4%	0%	0%	8	0
3	3 N T(24)	39	0	39	0%	0	0	0	1085	0	1085	2	11	-9	-0.82%	1,125	28	36%	0	0	23%	18%	3%	5%	6	2
3	3 K	47	0	47	0%	0	0	0	1585	0	1585	1	10	-9	-0.56%	1,606	34	34%	0	0	32%	17%	2%	0%	10	0
3	3 S	48	0	48	0%	0	0	0	1530	0	1530	11	18	-7	-0.46%	1,611	32	38%	0	0	27%	8%	2%	0%	10	3
_		213	0	213	0%	0	0	0	6298	3 0	6298	24	56	-32	-0.51%	6,447	30	38%	0	0	23%	14%	4%	1%	42	5



District Health Assessment for Multiple District 34 through July 2022

INTERI	ATIONAL				Clubs							Mem	bership				Member	Strength	Cance	ellation		Reports	5	Finance	Le	eadership
	Status/ t Number of Months in Status *	Active Clubs	Clubs in Status Quo		% Status Quo Clubs in Financia Suspensior	Clubs	Cancelled Clubs	Net	Current Members In Active Clubs		Current Total Members Count	YTD Add	Nete YTD (inc Drop Act	cludes ive and	YTD NetGrowth% (includes Active and Status Quo)	Months Ago	Average Member Count Per Club	% of Clubs with less than 20 members	Average Cancelled Club Age	_	% of Clubs Reporting Service	% No MMR in 3 Months	% No Officer Report in 12 months	% of Clubs with balance 90+ days	Number of Zone Chairs Recorded	Number District of Officers Region Vacancies Chairs ** Recorded
34 A	T(24)	40	0	40	0%	0	0	0	1051	0	1051	18	1	17	1.64%	1,007	26	50%	0	0	18%	30%	0%	0%	6	0
34 B 34 C	T(24)		0	37 35		0	0	0			783 944	8 11	1	7 6	0.90% 0.64%	767 977		49% 46%	0	0	14% 14%		16% 0%	0% 0%	5	0 GLT,GMT,GST
		112	0	112	0%	0	0	0	2778	3 0	2778	37	7	30	1.09%	2,751	25	48%	0	0	15%	19%	5%	0%	18	1



District Health Assessment for Multiple District 35 through July 2022

ANTE	PWATIONAL				Clubs							Meml	bership				Member	Strength	Cance	llation		Reports	3	Finance	Le	adership	
	Status/ ct Number e of Months in Status *	Active Clubs	Clubs in Status Quo		% Status Quo Clubs in Financia Suspensio	Clubs I	Cancelled Clubs	Net	Current Members In Active Clubs		Current Total Members Count	YTD Add	YTD (included) Drop Active	rowth N udes e and /	YTD letGrowth% (includes Active and Status Quo)	Months Ago	Member	% of Clubs with less than 20 members	Average Cancelled Club Age	Members Lost Due to Cancelled Clubs	% of Clubs Reporting Service	% No MMR in 3 Months	% No Officer Report in 12 months	% of Clubs with balance 90+ days	Number of Zone Chairs Recorded	of Of	istrict fficers cancies **
35 L	T(24)	61	1	62	100%	0	1	-1	1205	2	1207	22	20	2	0.17%	1,211	20	63%	72	6	18%	19%	19%	6%	10	4 GST	
35 I	T(24)	46	0	46	0%	0	0	0	1168	0	1168	8	3	5	0.43%	1,125	25	46%	0	0	33%	0%	2%	7%	8	2	
35 O	T(22)	49	0	49	0%	0	0	0	1207	0	1207	39	25	14	1.17%	1,196	25	49%	0	0	35%	10%	10%	6%	10	2	
35 N		57	0	57	0%	0	0	0	1362	0	1362	13	19	-6	-0.44%	1,310	24	44%	0	0	26%	19%	21%	4%	12	2 GST	
		213	1	214	100%	0	1	-1	4942	2	4944	82	67	15	0.30%	4,842	23	51%	72	6	27%	13%	14%	6%	40	10	



District Health Assessment for Multiple District 36 through July 2022

TATE	WATIONAL				Clubs							Meml	oership				Member	Strength	Cance	ellation		Reports	5	Finance	Le	adership	<u> </u>
	Status/ ct Number e of Months in Status *	Active Clubs	Clubs in Status Quo		% Status Quo Clubs n Financia Suspension	Clubs	Cancelle Clubs	Net	Members In Active Clubs		Current Total Members Count	YTD Add	Net YTD (inc Drop Act	cludes ive and	YTD NetGrowth% (includes Active and Status Quo)	Months Ago	Average Member Count Per Club	% of Clubs with less than 20 members	Average Cancelled Club Age	Members Lost Due to Cancelled Clubs	% of Clubs Reporting Service	% No MMR in 3 Months	% No Officer Report in 12 months	% of Clubs with balance 90+ days	Number of Zone Chairs Recorded	Number of Region Chairs Recorded	Officers Vacancies
36 O	T(24)	35	0	35	0%	0	0	0	830	0	830	5	25	-20	-2.35%	849	24	51%	0	0	14%	11%	3%	0%	7	0 2nd	d VDG
36 R	T(24)	32	0	32	0%	0	0	0	675	0	675	2	12	-10	-1.46%	685	21	59%	0	0	22%	19%	0%	0%	6	2 1st VD	t VDG,2nd G
36 E	T(24)	30	0	30	0%	0	1	-1	603	0	603	23	5	18	3.08%	630	20	60%	68	0	0%	23%	0%	0%	3	1 1st VD ,G\$	G,GLT,GMT
36 G	T(24)	28	0	28	0%	0	1	-1	735	0	735	7	20	-13	-1.74%	735	26	50%	49	16	7%	0%	0%	0%	0		t VDG,2nd G,GLT,GMT ST
		125	0	125	0%	0	2	-2	2843	3 0	2843	37	62	-25	-0.87%	2,899	23	55%	58	16	11%	14%	1%	0%	16	3	



District Health Assessment for Multiple District 38 through July 2022

1	TERNATIONAL	Clubs										Meml	bership				Member	Strength	Cance	llation		Reports	3	Finance	Le	eaders	hip
Dist Na	Status/ rict Number ne of Months in Status *	Active Clubs	Clubs in Status Quo		% Status Quo Clubs n Financia uspension	Clubs	Cancelle Clubs	Net	Members In Active Clubs		Current Total Members Count		YTD (in	ncludes ctive and	YTD NetGrowth% (includes Active and Status Quo)	Months Ago	Member	% of Clubs with less than 20 members	Average Cancelled Club Age	Members Lost Due to Cancelled Clubs	% of Clubs Reporting Service	% No MMR in 3 Months	% No Officer Report in 12 months	% of Clubs with balance 90+ days	Number of Zone Chairs Recorded	Numb of Regio Chai Recore	Officers on Vacancies rs **
38 L	T(24)	38	0	38	0%	0	0	0	781	0	781	3	5	-2	-0.26%	792	21	53%	0	0	8%	21%	0%	0%	0	0	GLT,GMT,GST
38 I	T(24)	33	0	33	0%	0	0	0	765	0	765	1	0	1	0.13%	785	23	52%	0	0	9%	12%	0%	0%	4		1st VDG,2nd VDG
38 C	T(24)	24	0	24	0%	0	0	0	743	0	743	3	8	-5	-0.67%	766	31	46%	0	0	33%	8%	0%	0%	4	1	
38 N	T(24)	28	0	28	0%	0	0	0	688	0	688	2	8	-6	-0.86%	698	25	54%	0	0	29%	18%	0%	0%	0	0	
		123	0	123	0%	0	0	0	2977	0	2977	9	21	-12	-0.40%	3,041	24	51%	0	0	18%	15%	0%	0%	8	1	



District Health Assessment for Multiple District 39 through July 2022

OM	RWATIONAL				Clubs							Meml	bership)			Member	Strength	Cance	ellation		Reports	5	Finance	L(eadersl	nip
	Status/ ct Number e of Months in Status *	Active Clubs	Clubs in Status Quo		% Status Quo Clubs in Financia Suspension	Clubs	Cancelle Clubs	Net	Current Members In Active Clubs	Members	Current Total Members Count	YTD Add	YTD (Drop A	includes ctive and	YTD NetGrowth% (includes Active and Status Quo)	Months Ago	Member	% of Clubs with less than 20 members	Average Cancelled Club Age	Members Lost Due to Cancelled Clubs	% of Clubs Reporting Service	% No MMR in 3 Months	% No Officer Report in 12 months	% of Clubs with balance 90+ days	Number of Zone Chairs Recorded	Numb of Regio Chair Record	Officers on Vacancies s **
39 W	T(24)	30	0	30	0%	0	0	0	781	0	781	4	7	-3	-0.38%	818	26	33%	0	0	33%	20%	0%	0%	7	0	2nd VDG,GST
39 E	T(24)	22	0	22	0%	0	0	0	368	0	368	4	0	4	1.10%	372	17	64%	0	0	0%	50%	0%	0%	6	0	
		52	0	52	0%	0	0	0	1149	0	1149	8	7	1	0.09%	1,190	22	46%	0	0	19%	33%	0%	0%	13	0	



District Health Assessment for Multiple District 40 through July 2022

•	WTERNATIONAL TO				Clubs							Memb	pership)			Member	Strength	Cance	llation		Reports	5	Finance	Le	eadership	
	Status/ istrict Number lame of Months in Status *	Active Clubs	Clubs in Status Quo	Clubs	% Status Quo Clubs n Financial Suspension	Clubs	Cancelled Clubs	Net		Members			YTD (i Drop A	includes ctive and	YTD NetGrowth% (includes Active and Status Quo)	Months Ago	Member	% of Clubs with less than 20 members	Average Cancelled Club Age	Members Lost Due to Cancelled Clubs	% of Clubs Reporting Service	% No MMR in 3 Months	% No Officer Report in 12 months	% of Clubs with balance 90+ days	Number of Zone Chairs Recorded	Number Distr of Office Region Vacand Chairs ** Recorded	ers cies
40	N T(24)	24	0	24	0%	0	0	0	457	0	457	2	8	-6	-1.30%	480	19	63%	0	0	8%	38%	0%	4%	0	0 GLT,GMT,	,GST
40	OS T(24)	25	0	25	0%	0	0	0	418	0	418	6	6	0	0.00%	418	17	68%	0	0	44%	0%	0%	0%	8	0	
		49	0	49	0%	0	0	0	875	0	875	8	14	-6	-0.68%	898	18	65%	0	0	27%	18%	0%	2%	8	0	



District Health Assessment for Multiple District 43 through July 2022

MIERNATIONAL				Clubs							Mem	bership				Member	Strength	Cance	ellation		Reports	5	Finance	Le	eadership	
Status/ District Number Name of Months in Status *	Active Clubs	Clubs in Status Quo		% Status Quo Clubs in Financial Suspensior	Clubs		Net	Current Members In Active Clubs	Members	Current Total Members Count	YTD Add	Net C YTD (inc Drop Activ	ludes ve and	YTD NetGrowth% (includes Active and Status Quo)	Months Ago	Member	% of Clubs with less than 20 members	Average Cancelled Club Age	Members Lost Due to Cancelled Clubs	Clubs Reporting	% No MMR in 3 Months	% No Officer Report in 12 months	% of Clubs with balance 90+ days	Number of Zone Chairs Recorded		District Officers acancies **
District 43 K	70	0	70	0%	0	0	0	1927	0	1927	24	24	0	0.00%	1,885	28	40%	0	0	11%	24%	10%	1%	8	4	
43 Y	79	0	79	0%	0	1	-1	1719	0	1719	21	38	-17	-0.98%	1,770	22	56%	81	0	16%	24%	10%	0%	5	1	
	149	0	149	0%	0	1	-1	3646	0	3646	45	62	-17	-0.46%	3,655	24	48%	81	0	14%	24%	10%	1%	13	5	



District Health Assessment for Multiple District 44 through July 2022

To the second	TERNATIONAL T				Clubs							Memb	pership			Member	Strength	Cance	ellation		Reports	5	Finance	Le	eadership	
	Status/ rict Number ne of Months in Status *	Active Clubs	Clubs in Status Quo		% Status Quo Clubs in Financial Suspensior	Clubs		Net	Current Members In Active Clubs	Members	Current Total Members Count		YTD (includ Drop Active a	wth NetGrowth	Months I Ago	Member	with less	Average Cancelled Club Age	Members Lost Due to Cancelled Clubs	Clubs Reporting	% No MMR in 3 Months	% No Officer Report in 12 months	% of Clubs with balance 90+ days	Number of Zone Chairs Recorded		istrict fficers cancies
44 N	T(24)	40	0	40	0%	0	0	0	1030	0	1030	9	10	-1 -0.10%	1,031	26	43%	0	0	35%	0%	8%	0%	8	0 2nd VD	DG
44 F	l	38	0	38	0%	0	0	0	1254	0	1254	5	6	-1 -0.08%	1,169	33	47%	0	0	26%	5%	0%	0%	5	0	
		78	0	78	0%	0	0	0	2284	0	2284	14	16	-2 -0.09%	2,200	29	45%	0	0	31%	3%	4%	0%	13	0	_



District Health Assessment for Multiple District 49 through July 2022

The state of the s	FRIATIONAL				Clubs							Memb	ership				Member	Strength	Cance	llation		Reports	5	Finance	Le	eadership
	Status/ ict Number ne of Months in Status *	Active Clubs	Clubs in Status Quo		% Status Quo Clubs in Financia Suspensior	Clubs		Net	Current Members In Active Clubs	Members		YTD Add	Net(YTD (inc Drop Acti	ludes ve and	YTD NetGrowth% (includes Active and Status Quo)	Months Ago	Member	% of Clubs with less than 20 members	Average Cancelled Club Age	Members Lost Due to Cancelled Clubs	% of Clubs Reporting Service	% No MMR in 3 Months	% No Officer Report in 12 months	% of Clubs with balance 90+ days	Number of Zone Chairs Recorded	Number District of Officers Region Vacancies Chairs ** Recorded
49 A	T(24)	33	0	33	0%	0	0	0	1263	0	1263	29	7	22	1.77%	1,086	38	24%	0	0	27%	27%	0%	6%	6	0
49 B	T(24)	21	0	21	0%	0	0	0	632	0	632	2	2	0	0.00%	631	30	5%	0	0	10%	38%	0%	14%	5	0 2nd VDG
		54	0	54	0%	0	0	0	1895	0	1895	31	9	22	1.17%	1,717	35	17%	0	0	20%	31%	0%	9%	11	0



District Health Assessment for Multiple District 51 through July 2022

To the second	PNATIONAL T				Clubs							Memb	ership				Member	Strength	Cance	ellation		Reports	5	Finance	Le	adership
	Status/ ict Number le of Months in Status *	Active Clubs	Clubs in Status Quo		% Status Quo Clubs in Financia Suspensior	Clubs I		Net	Current Members In Active Clubs	Members	Current Total Members Count		YTD (included Drop Active	owth NetC des (in	cludes tive and	Member Count 12 Months Ago	Member	% of Clubs with less than 20 members	Average Cancelled Club Age	Members Lost Due to Cancelled Clubs	Clubs Reporting		% No Officer Report in 12 months	% of Clubs with balance 90+ days	Number of Zone Chairs Recorded	Number District of Officers Region Vacancies Chairs ** Recorded
51 O		46	0	46	0%	0	0	0	1724	0	1724	22	23	-1 -(0.06%	1,604	37	15%	0	0	41%	0%	0%	0%	11	4
51 E	T(24)	28	0	28	0%	0	1	-1	661	0	661	7	7	0 (0.00%	638	24	54%	2	0	29%	18%	0%	4%	5	0
51 C	T(24)	29	0	29	0%	0	0	0	837	0	837	1	27	-26 -	3.01%	835	29	41%	0	0	41%	10%	0%	3%	6	0
		103	0	103	0%	0	1	-1	3222	0	3222	30	57	-27 -0	0.83%	3,077	31	33%	2	0	38%	8%	0%	2%	22	4

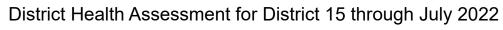


District Health Assessment for Multiple District 60 through July 2022

WERNATION AS				Clubs							Meml	bership				Member	Strength	Cance	ellation		Reports	5	Finance	L(eadership	
Status/ District Number Name of Months in Status *	Active Clubs	Clubs in Status Quo		% Status Quo Clubs in Financial Suspensior	Clubs		Net	Current Members In Active Clubs	Members	Current Total Members Count	YTD Add	YTD (i Drop Ad	ncludes ctive and	YTD NetGrowth% (includes Active and Status Quo)	Months Ago	Member	% of Clubs with less than 20 members	Average Cancelled Club Age	Members Lost Due to Cancelled Clubs	% of Clubs Reporting Service	% No MMR in 3 Months	% No Officer Report in 12 months	% of Clubs with balance 90+ days	Number of Zone Chairs Recorded	Number Dist of Offic Region Vacar Chairs * Recorded	cers ncies
60 A	55	1	56	0%	0	0	0	1590	16	1606	6	17	-11	-0.68%	1,591	29	18%	0	0	23%	5%	4%	2%	8	3	
60 B	58	0	58	0%	0	0	0	2016	0	2016	8	16	-8	-0.40%	1,926	35	14%	0	0	52%	5%	0%	3%	11	4	
	113	1	114	0%	0	0	0	3606	16	3622	14	33	-19	-0.52%	3,517	32	16%	0	0	38%	5%	2%	3%	19	7	



WERNATION A.				Clubs							Mem	bership				Member	Strength	Canc	ellation		Reports	S	Finance	L(eadership
Status/ District Number Name of Months in Status *	Active Clubs	Clubs in Status Quo	i	% Status Quo Clubs in Financial Suspension	Clubs		Net	Members In Active	Members	Current Total Members Count	YTD Add	YTD (in	ncludes tive and	YTD NetGrowth% (includes Active and Status Quo)	Count 12 Months Ago		% of Clubs with less than 20 members	Average Cancelled Club Age	Lost Due to	Clubs Reporting		% No Officer Report in 12 months	% of Clubs with balance 90+ days	Number of Zone Chairs Recorded	Number District of Officers Region Vacancies Chairs ** Recorded
10	49	0	49	0%	0	0	0	1337	0	1337	16	5	11	0.83%	1,283	27	35%	0	0	8%	20%	2%	4%	8	5
	49	0	49	0%	0	0	0	1337	, 0	1337	16	5	11	0.83%	1 283	27	35%	0	0	8%	20%	20/	10/	8	5



To the second	TERNATIONAL			Clubs							Mem	bership			Member	Strength	Canc	ellation		Reports	S	Finance	Lr	eadership
	Status/ rict Number ne of Months in Status *	Active Clubs	Clubs in Status Quo	Total % Status Clubs Quo Clubs in Financia Suspension	Clubs I	Clubs	Net		lembers		YTD Add	YTD (includes Drop Active an		Count 12 Months Ago		with less	Average Cancelled Club Age	Members Lost Due to Cancelled Clubs	% of Clubs Reporting Service		% No Officer Report in 12 months	% of Clubs with balance 90+ days	Number of Zone Chairs Recorded	Number District of Officers Region Vacancies Chairs ** Recorded
15	T(24)	34	1	35 100%	0	0	0	871	10	881	14	10	4 0.46%	869	26	63%	0	0	3%	37%	26%	6%	0	0
		34	1	35 100%	0	0	0	871	10	881	14	10	4 0.46%	869	26	63%	0	0	3%	37%	26%	6%	0	0



District Health Assessment for District 37 through July 2022

CHTERNATIONIE				Clubs							Memb	pership				Member	Strength	Cance	ellation	_	Reports	;	Finance	Le	eadership)
Status/ District Number Name of Months in Status *	Active Clubs	Clubs in Status Quo		% Status Quo Clubs in Financia Suspensior	Clubs	Cancelled Clubs	Net	Current Members I In Active I Clubs	Members		YTD Add	YTD (inclu Drop Active	owth Net ides (i and Ad	includes	Count 12 Months Ago		% of Clubs with less than 20 members	Average Cancelled Club Age	Members Lost Due to Cancelled Clubs	% of Clubs Reporting Service	% No MMR in 3 Months	% No Officer Report in 12 months	% of Clubs with balance 90+ days	Number of Zone Chairs Recorded	Number of Region Chairs Recorded	Officers Vacancies
37	61	0	61	0%	0	0	0	1548	0	1548	7	8	-1	-0.06%	1,558	25	43%	0	0	13%	21%	5%	0%	9	4 2nd	d VDG
	61	0	61	0%	0	0	0	1548	0	1548	7	8	-1	-0.06%	1,558	25	43%	0	0	13%	21%	5%	0%	9	4	



District Health Assessment for District 41 through July 2022

MERNATIONE				Clubs							Mem	bership			Member	Strength	Canc	ellation	_	Reports	3	Finance	Le	eadership	
Status/ District Number Name of Months in Status *	Active Clubs	Clubs in Status Quo		% Status Quo Clubs in Financial Suspensior	Clubs I	Cancelled Clubs	Net	Current Members I In Active Clubs	Members	Total	YTD Add	YTD (include Drop Active at	•	6 Count 12 Months Ago		with less	Average Cancelled Club Age		Clubs Reporting		% No Officer Report in 12 months	% of Clubs with balance 90+ days	Number of Zone Chairs Recorded		District Officers acancies
41	72	0	72	0%	0	0	0	1946	0	1946	12	15	-3 -0.15%	1,937	27	40%	0	0	7%	32%	19%	4%	0	0	
	72	0	72	0%	0	0	0	1946	0	1946	12	15	-3 -0.15%	1,937	27	40%	0	0	7%	32%	19%	4%	0	0	



District Health Assessment for District 42 through July 2022

•	WERNATIONAL				Clubs							Memb	pership			Member	Strength	Cance	ellation		Reports	5	Finance	Le	eadership	
	Status/ strict Number ame of Months in Status *	Active Clubs	Clubs in Status Quo		% Status Quo Clubs in Financial Suspensior	Clubs	Cancelled Clubs	Net	Current Members I In Active I Clubs	Members			YTD (includ Drop Active a	wth NetGrowth	% Count 12 Months Ago		% of Clubs with less than 20 members	Average Cancelled Club Age	Members Lost Due to Cancelled Clubs	% of Clubs Reporting Service	% No MMR in 3 Months	% No Officer Report in 12 months	% of Clubs with balance 90+ days	Number of Zone Chairs Recorded		district fficers cancies
42	T(24)	26	0	26	0%	0	0	0	990	0	990	4	14	-10 -1.00%	1,023	38	35%	0	0	15%	8%	0%	0%	5	1	
		26	0	26	0%	0	0	0	990	0	990	4	14	-10 -1.00%	1,023	38	35%	0	0	15%	8%	0%	0%	5	1	

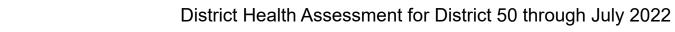


District Health Assessment for District 45 through July 2022

7	MTERNATIONAL P				Clubs							Memb	pership			Member Strength Cancellation			Reports			Finance	Le	eadership		
	Status/ trict Number me of Months in Status *	Active Clubs	Clubs in Status Quo		% Status Quo Clubs in Financial Suspensior	Clubs I		Net		Members		YTD Add	YTD (includes Drop Active and	•	Count 12 Months Ago		with less	Average Cancelled Club Age		% of Clubs Reporting Service	% No MMR in 3 Months	% No Officer Report in 12 months	% of Clubs with balance 90+ days	Number of Zone Chairs Recorded	Number I of C Region Va Chairs Recorded	Officers
45	T(24)	32	0	32	0%	0	0	0	998	0	998	12	26 -14	4 -1.38%	1,010	31	34%	0	0	41%	13%	6%	0%	7	1	
		32	0	32	0%	0	0	0	998	0	998	12	26 -1	4 -1.38%	1,010	31	34%	0	0	41%	13%	6%	0%	7	1	

District Health Assessment for District 46 through July 2022

*	WTERNATIONAL .			Clu	ıbs							Memb	ership				Member	Strength	Cance	llation		Reports	}	Finance	Le	eadership	p
	Status/ strict Number ame of Months in Status *	Active Clubs	Clubs in Status Quo	Clubs Q Cl in Fir			Clubs	Net	Current Members I In Active I Clubs	Members	Total		NetG YTD (incl Drop Activ	ludes /e and	YTD NetGrowth% (includes Active and Status Quo)	Count 12 Months Ago		with less	Average Cancelled Club Age	Members Lost Due to Cancelled Clubs	% of Clubs Reporting Service	% No MMR in 3 Months	% No Officer Report in 12 months	% of Clubs with balance 90+ days	Number of Zone Chairs Recorded	Number of Region Chairs Recorded	Officers Vacancies **
46	T(24)	41	1	42 10	0%	0	0	0	973	21	994	30	14	16	1.64%	910	24	40%	0	0	38%	19%	7%	12%	12	4 GS	ST
		41	1	42 10	0%	0	0	0	973	21	994	30	14	16	1.64%	910	24	40%	0	0	38%	19%	7%	12%	12	4	_

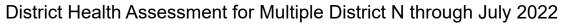


WERNATION IN				Clubs							Mem	bership			Member Strength		Cancellation		Reports			Finance	Le	eadership	
Status/ District Number Name of Months in Status *	Active Clubs	Clubs in Status Quo		% Status Quo Clubs in Financial Suspensior	Clubs	Cancelled Clubs	Net	Current Members In Active Clubs	Members	Total	YTD Add	YTD (include Drop Active a	YTD with NetGrowth% es (includes nd Active and uo) Status Quo	6 Count 12 Months Ago		with less	Average Cancelled Club Age		% of Clubs Reporting Service		% No Officer Report in 12 months	% of Clubs with balance 90+ days	Number of Zone Chairs Recorded		District Officers acancies
50	56	0	56	0%	0	0	0	1538	0	1538	25	14	11 0.72%	1,486	27	36%	0	0	41%	11%	9%	2%	14	0	
	56	0	56	0%	0	0	0	1538	0	1538	25	14	11 0.72%	1,486	27	36%	0	0	41%	11%	9%	2%	14	0	



District Health Assessment for Multiple District 19 through July 2022

THIERIN	Clubs Status/ Active Clubs Total % Status New Cancell											Mem	bership)			Member Strength Cancellation					Reports	i	Finance	Leadership		
	Status/ Number of Months in Status *	Active Clubs	Clubs in Status Quo	Clubs	,	Clubs	Cancelle Clubs		Current Members In Active Clubs		Current Total Members Count	YTD Add	YTD (Drop A	includes active and	YTD NetGrowth% (includes Active and Status Quo	Months Ago	Average Member Count Per Club	% of Clubs with less than 20 members	Average Cancelled Club Age	Members Lost Due to Cancelled Clubs	% of Clubs Reporting Service	% No MMR in 3 Months	% No Officer Report in 12 months	% of Clubs with balance 90+ days	Number of Zone Chairs Recorded	Num Regi Cha Reco	f Officers ion Vacancies irs **
19 B	T(24)	26	0	26	6 0%	0	0	0	564	0	564	13	10	3	0.53%	588	22	46%	0	0	27%	15%	8%	4%	3	0	2nd VDG,GLT,GMT ,GST
19 C	T(23)	41	0	41	l 0%	0	1	-1	1134	0	1134	5	13	-8	-0.70%	1,158	28	44%	25	0	51%	10%	0%	0%	5	0	2nd VDG
19 D	T(24)	14	0	14	1 0%	0	1	-1	366	0	366	2	14	-12	-3.17%	362	26	29%	54	3	50%	0%	0%	0%	5	0	2nd VDG
19 E	T(24)	26	0	26	6 0%	0	0	0	746	0	746	16	17	-1	-0.13%	743	29	31%	0	0	35%	4%	4%	4%	6	1	2nd VDG
19 F	T(24)	41	0	41	I 0%	0	1	-1	1023	0	1023	7	14	-7	-0.68%	1,047	25	46%	58	5	15%	10%	10%	0%	0	0	DG,1st VDG,2nd VDG,GLT,GMT ,GST
19 G	T(24)	38	0	38	3 0%	0	0	0	1204	0	1204	9	17	-8	-0.66%	1,186	32	50%	0	0	29%	3%	3%	3%	3	0	2nd VDG
19 H		20	0	20	0%	0	0	0	716	0	716	6	5	1	0.14%	688	36	15%	0	0	35%	5%	0%	0%	6	0	2nd VDG,GST
19 I	T(24)	6	0	6	6 0%	0	0	0	210	0	210	6	8	-2	-0.94%	203	35	17%	0	0	33%	0%	0%	17%	0	0	2nd VDG,GLT,GMT ,GST
		212	0	212	2 0%	0	3	-3	5963	0	5963	64	98	-34	-0.57%	5,975	28	40%	46	8	33%	7%	4%	2%	28	1	



WITE MATIONAL PROPERTY OF THE PARTY OF THE P				Clubs							Mem	bership				Member	Strength	Cancellation		Reports			Finance	Le	adership	
Status/ District Number Name of Months in Status *	Active Clubs	Clubs in Status Quo		% Status Quo Clubs in Financia Suspension	Clubs I		Net	1	mbers		YTD Add	Neto YTD (inc Drop Acti	cludes ive and	YTD NetGrowth% (includes Active and Status Quo)	Months Ago		% of Clubs with less than 20 members	Average Cancelled Club Age	Members Lost Due to Cancelled Clubs	% of Clubs Reporting Service	% No MMR in 3 Months	% No Officer Report in 12 months	% of Clubs with balance 90+ days	Number of Zone Chairs Recorded	Number District of Officers Region Vacancies Chairs ** Recorded	
N 1	3	0	3	0%	0	0	0	169	0	169	0	0	0	0.00%	174	56	0%	0	0	0%	33%	0%	0%	0	0 GLT,GMT,GS	Т
	3	0	3	0%	0	0	0	169	0	169	0	0	0	0.00%	174	56	0%	0	0	0%	33%	0%	0%	0	0	

^{* -} District Status: P - Provisional, T - Transitional.

^{** -} District Officers Vacancies: DG - District Governor, 1st VDG - First Vice District Governor, 2nd VDG - Second Vice District Governor.